

# FY 2023 Results Presentation – Investor Access Event

Paris - April 4th, 2024

# Today's Speakers



# **Daniele Manfroi** CFO

- MBA, Degree in Business Management, postgraduate Master in Environmental Management
- Former Auditor in Quality, and EHS certification
- Served as Quality and EHS manager in Mitsubishi Electric Klimat Transportation Systems

# Agenda

## **Energy At A Glance**

Introduction to the company and current global positioning

#### **FY 2023 Financial Result**

Presented by Daniele Manfroi, CFO

**Question & Answers** 

Annex



# Power the energy of the future.

Since over 10 years, we have been creating storage systems for renewable energy of all sizes, from home to industry, up to grid scale.

Energy was founded in 2013 with a dream: make clean energy accessible to everyone, and at any time of day.

We develop systems that **store energy** from every sources, and combined with our **advanced software**, we empower everyone to **store**, **monitor**, and **manage** renewable energy like never before.



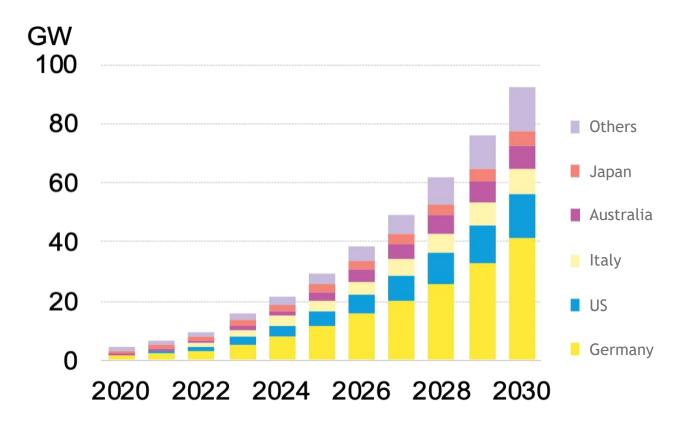




# **Global Megatrend: Sustaining Growth**

Electricity storage is a key component of almost any reasonable pathway to net-zero greenhouse gas emissions.

Growth in all major markets in the decade between 2020 and 2030 will be driven by widespread regulation and the Paris 2030 targets, as well as by awareness of the urgency and need for a correct and sustainable energy transition.



The global residential storage market has grown very rapidly in recent years, with particularly significant progress in some markets which, well in advance of many others, have embarked on a virtuous path, not least driven by the consequences resulting from the outbreak of the conflict between Russia and Ukraine. Among these stand out the United States, Japan, Australia and, in Europe, Germany and Italy. According to estimates developed by BloombergNEF, these 5 countries represent approximately 88% of the cumulative residential battery storage capacity installed at the end of 2023, estimated at 15GW/34GWh.

Figure 1: BNEF cumulative residential energy storage forecast (source: Bloomberg NEF's battery market analysis Nov. 2023)

#### Who We Are

Energy S.p.A., founded in 2013, listed on the Euronext Growth Milan market of Borsa Italiana, is an Italian BESS integrated manufacturer.

Energy manufactures Battery Energy Storage Systems, combining locally-produced components with proprietary software and cloud platform. Products, sold under the company's brand "zeroCO2", range from residential, commercial, industrial and agrivoltaic market segments, to Grid Scale and Electric Mobility.

#### **Product Offering for Every Scale.**



zeroCO, luga









zeroCO2 small For residential PV with batteries

zeroCO2 large For SMEs and midsized plants

zeroCO2 sun charger Smart EV charging

zeroCO2 Extra Large (XL)

From industrial facilities (100kWh) to renewable energy integration and grid support, grid scale PV projects (+1MWh)

#### **Facts and Figures**

62,000+

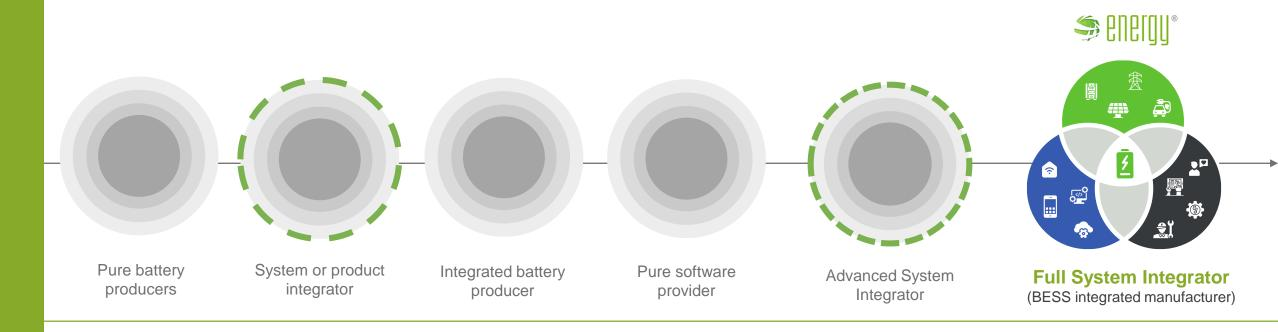
storage systems sold by Energy since 2013 300+ MW

total power of storage systems sold by Energy since 2013 1+ GWh

capacity sold by Energy since 2013

# **Strategic Positioning**

Energy insourced some strategic hardware and software manufacturing activities, thus becoming a Full System Integrator (BESS integrated manufacturer) and controlling a significant part of ESS value chain. Investing in acquisitions for vertical integration and digitalization remains a consistent point of the strategy pursued.



Reference national and international players for each market position:





















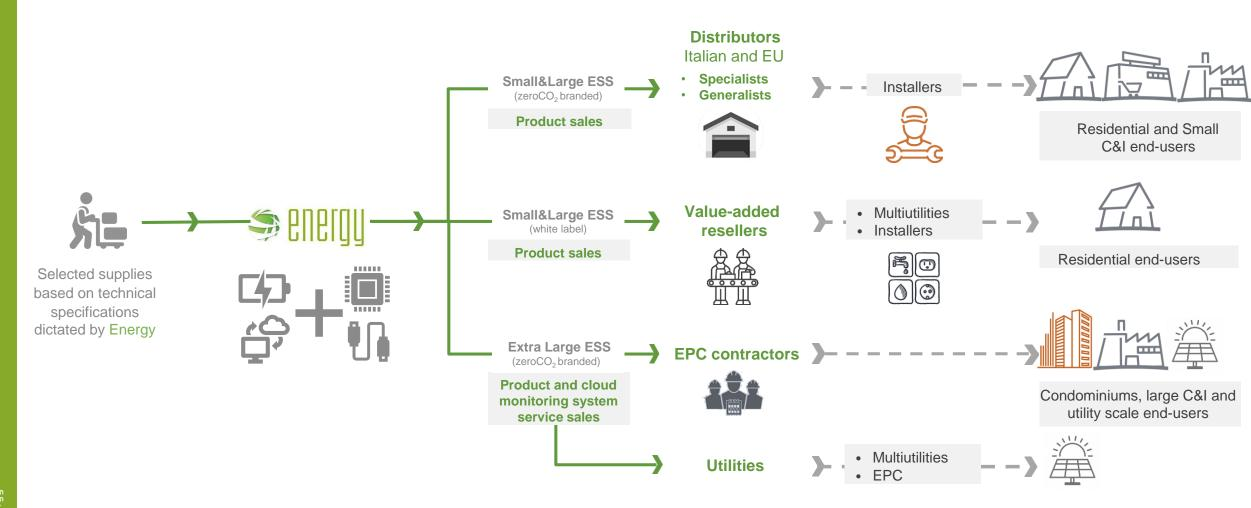






#### **Go-to-Market**

Energy's sales network consists of both electrical goods distributors and photovoltaic specialists. Energy also works with large European EPCs. Energy does not sell directly to the final consumer.



# **Company Achievements**



Reference player in the Italian

Commercial & Industrial market for

BESS solutions



Solid and committed suppliers' and clients' relationships and core shareholding base



Increased our **international presence** in EU markets



Reinforced organizational structure



Finalized M&A in Cloud solutions



Reacted rapidly to adverse market conditions



Insourced and industrialised production phases



**Gigafactory** permits received, PNRR funding obtained and construction started

# **Recent Key Facts**

For Energy, the months of 2023 and the initial months of 2024 have been important to lay the foundations for future growth and outline strategic trajectories: a greater degree of internal product assembly, a greater offer of digital services to customers and constant attention towards sustainable energy transition for the benefit of communities.



The production capacity is expected to be of 600-800 batteries/day by the end of 2023 and will be 10 times higher by the end of 2025



Feb. 2023

July, 2023



# **€** 7.15 M from NRRP for the Italian Gigafactory

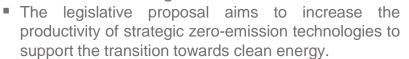
Approval from Invitalia of a funding in relation to the Strategic Production Chain Development Contract

"Renewables and Batteries", as outlined in the Italian NRRP

Nov, 2023



# **EU's Net Zero Industry Act (NZIA)** will give a further boost to the green transition:

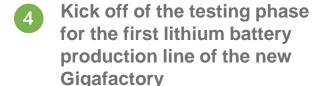


■ The objective is for the Union's global strategic production capacity for net-zero emissions technologies to reach at least 40% of the annual deployment needs by 2030

Jan, 2024 Feb, 2024



Signing of a preliminary agreement for the acquisition of the Cloud Computing S.r.l.'s line of business, company engaged since 2016 in the development of software with IoT applications



Start of the testing phase of the first production line of lithium batteries, LFP type and Made in Italy, at the Gigafactory that

**Energy** is building within its HQ

# **Company Objectives**



Increase of C&I and Grid scale



Introduce connected services portfolio, resident and cloud based



Enhance international presence in EU markets



Consolidate organizational structure



Increase **new products** for the targeted markets



Increase in-house Italian production



Select **new M&A opportunities** and commercial agreements



**zeroCO**<sub>2</sub> Push proprietary **brand visibility and** 

# Strategic objectives and guidelines of the Plan contained in the Admission Document



#### 2022–2024 Plan strategic guidelines:

- Control of production and supplies
- insourcing of the battery assembly activity for greater control of the strategic phases of the value chain (procurement and production);
- Acquisition of a cloud computing company to improve the management of product software;
  - → Acquisition of a metal carpentry company for better management of the mechanical part and to encourage the industrialization of the production of XL BESS.
  - Development of the offer mix, distribution channels and target customers
- - Promotion of the "zeroCO2" brand
- increase visibility of the proprietary brand through the development of new products and the expansion of the offer mix.

# **ESG** Reporting

During 2023 Energy has **voluntarily started** a process aimed at integrating logics and principles relating to sustainability within the business according to the ESG areas. In particular, the Company has completed the **first materiality analysis**. The results obtained made it possible to identify the most relevant sustainability issues for Energy and the **Sustainable Development Goals of the United Nations 2030 Agenda**.

These elements have allowed Energy to work on the definition of its **sustainability road map** for the next few years, which will be formalized during 2024 in the first Sustainability Plan, and to draw up the first relevant Sustainability Report to 2023.

	1 NO POVERTY	2 ZERO HUNGER	3 GOOD HEALTH	4 QUALITY EDUCATION	5 GENDER EQUALITY	6 CLEAN WATER AND SANITATION	7 AFFORDABLE AND CLEAN ENERGY	8 DECENT WORK AND ECONOMIC GROWTH	9 NOUSTRY, INNOVATION AND INFRASTRUCTURE	10 REDUCED INEQUALITIES	11 SUSTAINABLE CITIES AND COMMUNITIES	12 RESPONSIBLE CONSUMPTION AND PRODUCTION	13 CLIMATE ACTION	14 UFE BELOW WATER	15 UFE ON LAND	16 PEACE, JUSTICE AND STRONG INSTITUTIONS	17 PARTMERSHIPS FOR THE GOALS
Energy's material topics and the relevant SDGs	ŶŧŶŶŧŴ	""	₩₩		<b>₫</b>	Å	- With	МÍ		(\$)	A	CO		14 HELOW WATER	### ===	16 PEACE, JUSTICE AND STRONG INSTITUTIONS	₩
Energy consumption, GHG emissions and climate change																	
Responsible waste management																	
Sustainability performance of the products offered																	
Product quality and safety																	
Product circularity																	
Respect for human rights																	
Talent attraction, training and continuous development																	
Equity, inclusion and protection of diversity																	
Staff welfare and benefits																	
Health and safety at work																	
Sustainable and transparent management of the supply chain and material procurement																	
Cooperation and sector development																	
Business ethics, transparency and integrity																	
Creation of economic value																	
Protection of privacy and data security																	



# A tough macro and sector context in 2023

The FY 2023 represented a slowdown time for the Company, compared to the positive and consistent growth that has characterized the last years.

That external context was amplified by the sudden and unexpected stop to **tax credit transfer mechanism** imposed by the Italian Government in February.

Revenues therefore fell to  $\leq$  63.3 M – due to the collapse in demand starting from March – and experienced a partial recovery from May (after transfer once again became formally available).

Tax credit transfer was a replacement mechanism for cash payments and its sudden stop created a blockage for the entire supply chain.

Compared to the external context, the 2023 financial year was characterized by the effect caused by the combined effect of some significant European facts, also partly induced by the geopolitical situation:

- (a) increase in interest rates;
- (b) significant increase in inflation;
- (c) significant reduction in the average energy price.

# **FY 2023 Highlights**

Revenues

63.3 M

-50% **vs** 126.5 M **FY 2022** 

**Net Income** 

5.6 M

-75% **vs** 22.6 M **FY 2022** 

9% Margin **EBITDA** 

10.1 M

-69% **vs** 32.2 M **FY 2022** 

16% Margin

**Net Financial Position (Cash)** 

-0.2 M

vs 4.6 M (Debt) H1 2023 **EBIT** 

8.9 M

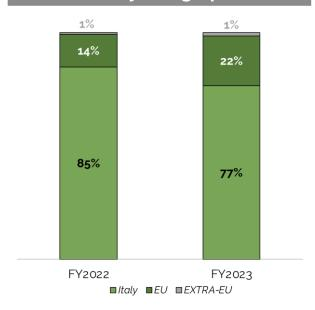
-72% vs 31.6 M **FY 2022** 

14% Margin

#### Revenues breakdown

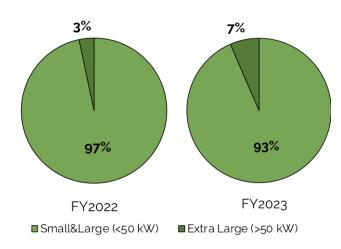
Revenues remained at a still significant level in the Residential sector and in the Italian market, but with greater exposure abroad (particularly in 2H 2023).

#### **Revenues by Geographic Area**



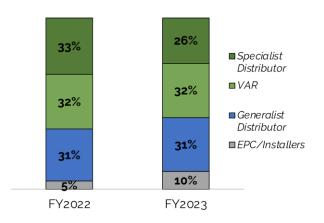
77% of the revenues were generated in Italy and 23% abroad (EU and non-EU). In absolute terms, foreign sales amounted to € 14.9 M, concentrated in particular in Northern and Central Europe and in Spain.

#### **Revenues by Product Category**



FY 2023 revenues of the XL range (equal to €4.2 M) were in line in absolute terms with FY 2022, with Commercial, Industrial and Agrivoltaic applications.

#### **Revenues by Channel**



VAR\* (32%) and General Distribution (31%) revenues remained stable YoY, while Specialized Distribution revenues suffered a reduction from 33% in FY 2022 to 26% in FY 2023; at the same time, there was a significant increase in the EPC\*\*/Other share from 5% to 10% related above all to the greater relative weight of XL sales (which find their natural outlet in this channel).

<sup>\*</sup> VAR: Value Added Reseller

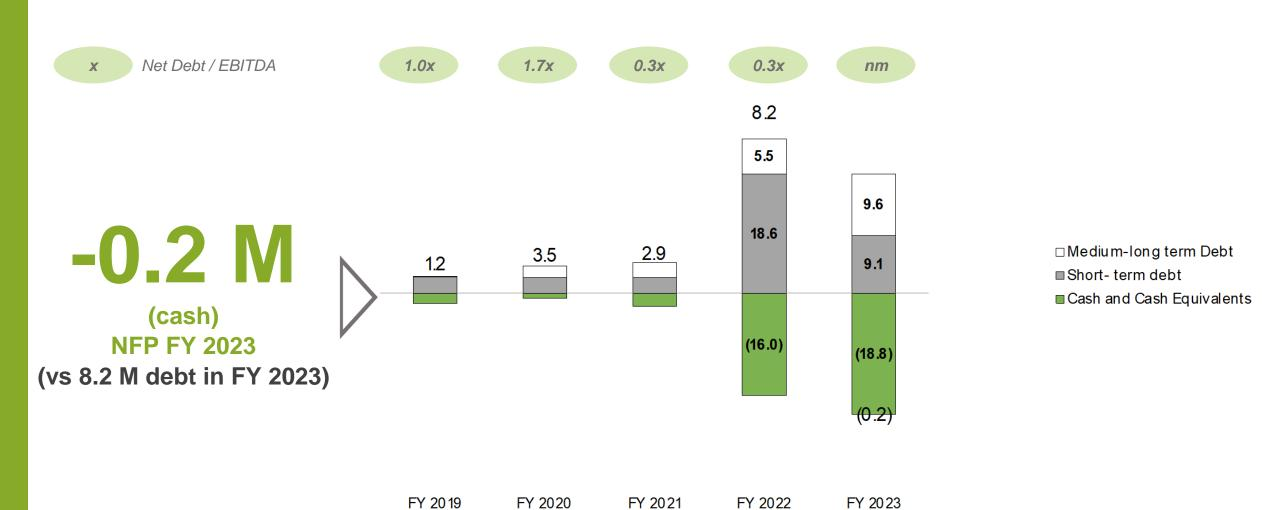
<sup>\*\*</sup> EPC: Engineering Procurement Construction

### **Net Financial Position**

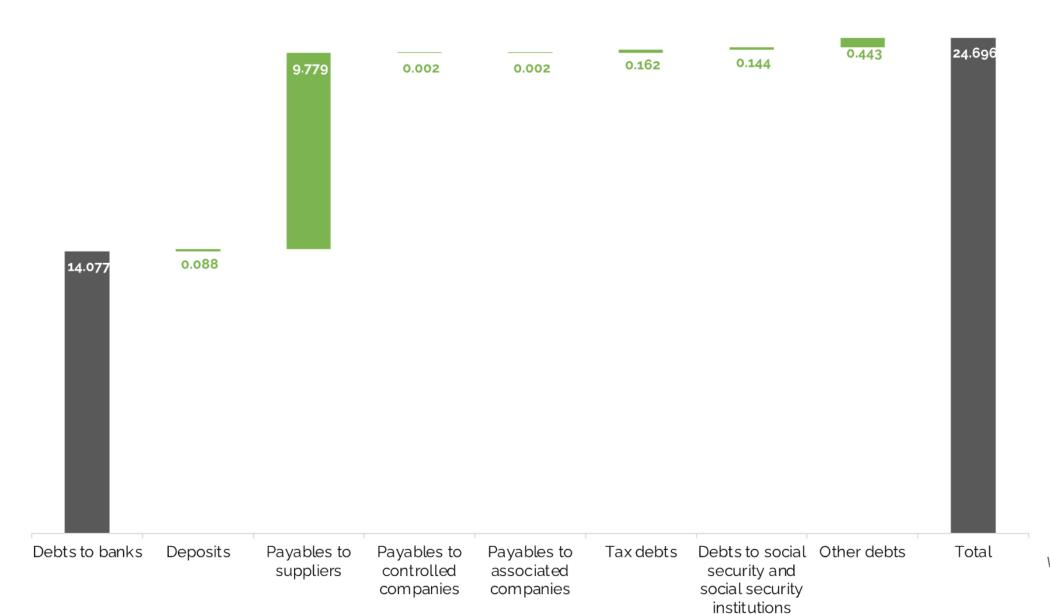
The Net Financial Position is improving compared to FY 2022 and settles in opposite territory, i.e. equal to € -168,424.

(unadited)

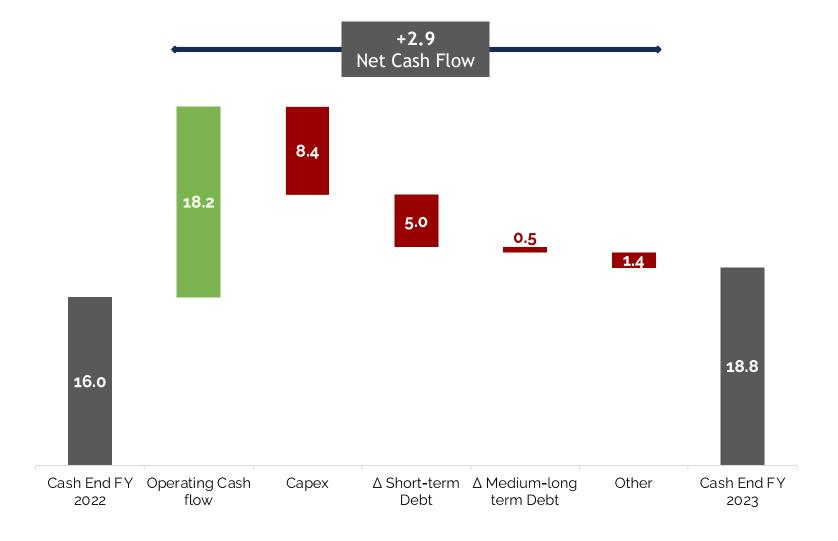
(unadited)



# Maturity of debts (portion due within the financial year)



# **Cash Bridge Analysis**

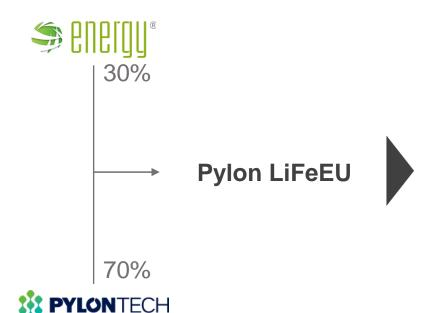






# **Joint Venture with Pylontech**

Energy has established a joint venture with Pylon Technologies Europe Holding B.V.\* to strengthen joint business in the European area through a newly established company "Pylon LiFeEU", jointly held by both companies, which will produce and sell lithium batteries in Europe.



\*Pylon Technologies Europe Holding B.V

Dutch registered company fully owned by Pylon Technologies Co. Ltd

- The NewCo is headquartered at **Energy**'s facilities in Sant'Angelo di Piove di Sacco (PD).
- The facility is dedicated to the production of Made-in-Italy cobalt-free LFP (lithium-ironphosphate) batteries needed to store energy produced from renewable sources, particularly photovoltaic panels.
- With an initial investment of Euro 10 million, the first step of the JV's business plan, provides for the construction of a plant, which can reach production capacity of 600-800 pieces per day (3-4 MWh of storage capacity) by the end of 2023 and will be 10 times higher by the end of 2025.
- The JV is aimed to build a Gigafactory to expand multi-functionality with deeper integration and seize the opportunities in the European and US markets, where Energy is already active.

Energy to become the only Italian company to manufacture the energy storage system and batteries in-house.

# **Acquisition of Cloud Computing**

In July 2023, through the newly established innovative start-up EnergyInCloud S.r.l., Energy completed the acquisition of Cloud Computing S.r.l.'s line of business, a company headquartered in Trento, engaged since 2016 in the development of software with IoT applications, to seize new opportunities in the energy transition process.



- The company became operational serving both Energy's business and third-party clients
- It will provide advanced services for remote control and management of energy production, storage, and consumption systems and related technical assistance
- The new technological entity will be able to seize new opportunities linked to the Italian "Comunità Energetiche" ("Energy Communities") and to the Electric Grid services (balancing and dispatching)

Energy to become the only European operator to have vertically integrated various stages of storage system production and their connection to the grid, ensuring data security and privacy in accordance with European standards.

## The new Facility for batteries production

Italian Gigafactory: production area of 11,000 sqm (6,000 sqm covered) close to the existing plant for a total of c. 20,000 sqm.

Energy is on track to become the leading manufacturer of batteries and energy storage systems across Europe.

	Phase 1	Phase 2 (batteries assembly from cells)
Start of Production	Apr. 2024	1Q 2026
Plant	Company HQ (V. dell'Industria 8/10, S. Angelo di Piove di Sacco – PD)	Next to HQ

Successfully obtained €7.15m from Italian NRRP












# zeroCO2 Extra Large Solutions in Action

Showcasing two zeroCO2 XL BESS Applications in Agriculture and Industry

**More than 20 case studies** available on our **reference book** upon request



1.000 kW Power 1.200 kWh Capacity



Customized for nearly total energy trading

Energiainrete Spa has pioneered an advanced energy storage solution with the deployment of the zeroCO2 - XL BESS in Mortilla and Serravalle, Sicily, catering specifically to agrivoltaic installations.

This system is tailored to **maximize energy trading**, utilizing daily updates to efficiently plan **energy resale for the next day**, ensuring continuous optimization. The integration of an **Energy Management System (EMS)** and **zeroCO2 Cloud** enables Energiainrete Spa to proficiently manage energy production and distribution, **harnessing renewable resources to their fullest**.



240 kW Power 1.125 kWh Capacity



At SO.F.A.'s facility in Arzano, Naples, an industrial-scale energy storage system has been implemented, achieving a total power of 240 kW and a capacity of 1,125 kWh.

The adoption of the ZeroCO2 XL system has **significantly cut energy costs** for SO.F.A. and facilitated the use of renewable energy in their processes. This shift not only aligns with their **sustainability goals** but also enhances their **market positioning**, attracting customers prioritizing eco-friendly practices. SO.F.A., a leader in ripening exotic fruits, especially bananas, relies on controlled temperature cells and specialized systems, underscoring the necessity of consistent and precise environmental control for product quality and freshness.

## **Income Statement**

(Euro thousands)	31/12/2023	%	31/12/2022	%	cge.	change %
Revenues from sales and services	63,329	100.0%	126,450	100.0%	(63,122)	(49.9%)
Capitalisation of internal works	1,395	2.2%	441	0.3%	953	216.2%
Other revenues	1,175	1.9%	375	0.3%	800	213.4%
Material costs	46,928	74.1%	87,090	68.9%	(40,163)	(46.1%)
Service costs	5,152	8.1%	5,819	4.6%	(666)	(11.5%)
Personnel expense	2,452	3.9%	1,869	1.5%	(584)	31.2%
Other costs	1,248	2.0%	314	0.2%	934	297.0%
EBITDA	10,117	16.0%	32,174	25.4%	(22,056)	(68.6%)
Amortisation & depreciation	1,225	1.9%	595	0.5%	630	105.9%
Write-downs	-	0.0%	4	0.0%	(4)	(100.0%)
EBIT	8,893	14.0%	31,575	25.0%	(22,682)	(71.8%)
Financial income/(expenses)	(1,375)	(2.2%)	(587)	(0.5%)	(788)	134.3%
Profit before taxes	7,518	11.9%	30,989	24.5%	(23,470)	(75.7%)
Income taxes	1,909	3.0%	8,381	6.6%	(6,472)	(77.2%)
Net Profit	5,609	8.9%	22,608	17.9%	(16,998)	(75.2%)

# **Balance Sheet**

(Euro thousands)	31/12/2023	31/12/2022	cge.	change %
Intangible assets	4,772	4,315	457	10.6%
Property, plant and equipment	7,294	1,608	5,685	353.5%
Financial assets	1,180	156	1,024	656.7%
Total fixed assets	13,246	6,079	7,167	117.9%
Inventories	56,410	61,337	(4,927)	(8.0%)
Trade receivables	4,645	23,052	(18,407)	(79.8%)
Trade payables and advances	(9,867)	- 15,609	5,742	(36.8%)
Commercial working capital	51,188	68,780	(17,592)	(25.6%)
Receivables from subsidiaries	184	-	184	100.0%
Payable to subsidiaries	(2)	-	(2)	(100.0%)
Payables to associates	(2)	-	(2)	(100.0%)
Other receivables and prepayments/accrued income	669	296	373	126.3%
Other payables and accrued liabilities/deferred income	222	(6,808)	7,030	(103.3%)
Net working capital	52,260	62,268	(10,008)	(16.1%)
Post-employment benefits and other provisions	(219)	(265)	47	(17.5%)
Capital employed	65,287	68,082	(2,795)	(4.1%)
Equity	65,456	59,897	5,558	9.3%
Net financial debt	( 168)	8,185	(8,353)	(102.1%)
Total sources	65,287	68,082	(2,795)	(4.1%)

# **Cash Flow**

(Euro thousands)	31/12/2023	31/12/2022	cge.	cge. %
Operating Result	8,893	31,575	(22,682)	(72%)
Income taxes	(1,909)	(8,381)	6,472	(77%)
Amortisation, depreciation and write-downs	1,225	599	626	105%
Change in commercial working capital	17,592	(54,097)	71,690	(133%)
Change in other receivables/(other payables), post-employment & other provisions	(7,631)	4,181	(11,811)	(283%)
Cash flow from operating activities	18,170	(26,124)	44,294	(170%)
Investments in tangible, intangible & financial assets	(8,392)	(6,032)	2,360	39%
Cash flow before financing activities	9,778	(32,156)	41,934	(130%)
Change in bank payables and other lenders	(482)	19,299	(19,781)	(102%)
Changes in short-term financial receivables	(5,000)	-	(5,000)	-
Financial interest/(charges)	(1,375)	(587)	(788)	134%
Change in equity	(51)	27,411	(27,462)	(100%)
Net cash flow	2,871	13,968	(11,097)	(79%)

#### 10+ Years of Growth and Success

Established in 2013, Energy is an advanced system integrator of Energy Storage Systems (ESS). Since inception, Energy has grown under the leadership of Davide Tinazzi to become the reference player in the Italian market for ESS solutions, in partnership with primary global manufacturers of components, supplying integrated systems to both residential and C&I.



# **Shareholding And Governance**

Energy was founded in 2013 by Davide Tinazzi and Andrea Taffurelli, with the financial support of the Ghirlanda family (through their company Euroguarco) and Mrs. Hongwu Sun.

Shareholding	N. Shares	N. PAS	Tot. Shares	% on share capital
Elmagi s.r.l. [1]	10.403.534	1.899.792	12.303.326	20.01%
Freman Holding s.r.l.[2]	10.404.570	1.899.792	12.304.362	20.01%
Sun Hongwu∗	10.270.638	1.896.000	12.166.638	19.79%
Euroguarco S.p.A.**	10.278.222	1.888.416	12.166.638	19.79%
RPS S.p.A.***	4.166.500	-	4.166.500	6.78%
Mercato****	8.384.462	-	8.384.462	13.64%
Total	53.907.926	7.584.000	61.491.926	100.0%

#### **Board of Directors**

A. Granuzzo: Chairman – Independent Director

D. Tinazzi: CEO A. Taffurelli: CTO

#### **Statutory Auditors**

M. Bernardis

R. Bogoni

D. Carolo

A. Travain

I. Bisinella

Audit Company KPMG



<sup>[1]</sup> Company owned by Davide Tinazzi, Chief Executive Officer of Energy S.p.A. [2] Company owned by Andrea Taffurelli, Senior Director of Energy S.p.A.

<sup>\*</sup> Chinese businesswoman who introduced Mr. Tinazzi and Taffurelli to the Chinese market in 2013. Her family owns a company involved in the production of expanded graphite

<sup>\*\*</sup> Company involved in the manufacturing of gaskets and insulating materials for the oil & gas industry belonging to the Ghirlanda family

<sup>\*\*\*</sup> Cornerstone Investor \*\*\*\* the free float considering the 53.907.926 shares admitted to trading is 15,55%

# Next Corporate **Events**

24.04 AGM (1<sup>st</sup> call) to approve the fully audited Financial Statements as at 31<sup>st</sup> Dec. 2023

29.04 AGM (2<sup>nd</sup> call)

26.09 BoD

to approve the HY Financial Report as at 30th June 2024

# Glossary

#### BESS-Battery Energy Storage Systems

A group of devices, equipment, management and control logic capable of storing electric power so that it can later be fed into the grid. It allows solar and wind power plants to overcome their intrinsic limitations in terms of flexibility and dispatching.

#### Commercial & Industrial (C&I) Customers

Commercial and industrial companies of medium or large size. "Industrial" refers to any enterprise that deals with the production of goods, while "commercial" refers to any enterprise that purchases goods or services from another entity for commercial purposes.

#### Energy grid

The infrastructure used to transport energy from where it is produced to the final consumers. In the case of electricity, the classic structure includes two grids: the first is the **transmission grid**, which transports high-voltage electricity from the generation facilities to the primary substations; from here the second, or **distribution**, grid transports the medium-voltage electricity to the secondary substations and then, at a low voltage, to the final customer.

#### Engineering Procurement & Construction (EPC) contract

A contract regulating the relationship with a single supplier that provides the engineering, procurement of materials and construction services, required to build a power station.

#### Installed capacity

The authorized maximum amount of power a power plant can produce. **Additional Capacity** is the capacity relating to new plants, both consolidated or managed, or the increases in the capacity of existing plants via technological development work. Additional capacity is declared when the first circuit of a plant is connected to the grid and begins producing energy and all the components of the plant are electromechanically complete.

#### Inverter

A device that converts continuous current (CC) to alternating current (AC). For instance, it is used to convert continuous current from photovoltaic panels to alternating current to be fed into the grid.

#### Payback period

The number of years it will take for positive flows from an investment to compensate for outgoings sustained. It indicates the riskiness of a project solely in terms of time.

#### Photovoltaic panel

A device consisting of a photovoltaic module or set of modules mounted on a supporting structure; each module is a mosaic of interconnected photovoltaic cells. These cells are the most basic element of a photovoltaic system: they convert sunlight into electrical current thanks to a phenomenon called the photovoltaic effect. The most common semiconductor used in solar cells is a thin wafer of crystalline silicon; solar cells can also be made of amorphous silicon.

#### Photovoltaic (PV) plant

A plant consisting of a series of modules that convert the sun's radiation into electrical energy through the photovoltaic effect. There are two main types of photovoltaic plant: **stand-alone**, which isn't connected to a grid and uses the energy produced on site, and "grid-connected".

#### Sustainable Development Goals (SDGs)

The 17 Sustainable Development Goals established in 2015 by the United Nations to guarantee future peace and prosperity for humanity. They cover a range of different areas, such as ending hunger around the world, gender equality, climate protection and clean energy for everyone.

#### Transformer

An electric device used to transfer electric power at different voltage levels

#### Watt (W)

International System unit of measure of power. Multiples of Watts are: kW (103W), MW (106W), GW (109W) and TW (1012W).

#### • Watt hour (Wh)

Unit of measurement of electrical energy, defined as the total energy supplied if an electrical power of 1 watt is maintained for 1 hour. In practice only some of its multiples are used, in particular the kilowatt hour (symbol **kWh**) used as a unit of sale of electricity by electricity companies to users.

# Disclaimer

This presentation and the information contained herein (unless otherwise indicated), are provided by **Energy** S.p.A. ("**Energy**") solely for informational purposes. By attending this presentation or otherwise viewing this presentation, or having access to the corresponding information, you are agreeing to be bound by the following. This presentation and its contents are strictly confidential and may not be distributed or passed on to any other person or published or reproduced, in whole or in part, by any medium or in any form for any purpose.

The content of this document has a merely informative and provisional nature and is not to be construed as providing investment advice. This document does not constitute a prospectus, offering circular or offering memorandum or an offer of securities for sale, or a solicitation of an offer to purchase, subscribe for or otherwise acquire, any securities of **Energy**, in any jurisdiction, including but not limited to the United States, Australia, Canada or Japan or any other jurisdiction where such an offer or solicitation would require the approval of local authorities or otherwise be unlawful.

Neither this document nor any part of it nor the fact of its distribution may form the basis of, or be relied on in connection with, any contract or investment decision in relation thereto. The shares of **Energy** S.p.A. (the "shares"), as referred to in this document, have not been registered and will not be registered pursuant to the USA Securities Act of 1933, as amended (the Securities Act) or pursuant to the corresponding regulations in force in the other countries, and they may not be offered or sold in the United States or to US citizens unless these securities are registered in compliance with the Securities Act, or if an exemption from the requirements of Registration by the Securities Act is set forth.

The information herein does not intend to be comprehensive or to include all the information that a potential or existing investor may wish to have. In all cases, the interested parties must carry out their own investigations and analyses of **Energy** which may include an analysis of the data of this document, but they must also include an analysis of other documents, including the financial statements for the period. This presentation contains forward-looking statements. Forward looking statements include, but are not limited to, all statements other than statements of historical facts contained in this presentation, including, without limitation, those regarding **Energy** results of operations, strategy, plans, objectives, goals and targets.

The information contained in this presentation is provided as of the date of this presentation and is subject to change without notice. The information contained in this document may be updated, completed, revised and amended and such information may change materially in the future. **Energy** is under no obligation to update or keep current the information contained in this presentation. The information contained in this presentation has not been independently verified. No representation, warranty or undertaking, express or implied, is made as to, and no reliance should be placed on, the fairness, accuracy, completeness or correctness of the information or the opinions contained herein. Neither **Energy**, its shareholders, nor any of its affiliates, advisors or representatives shall have any liability whatsoever (in negligence or otherwise) for any loss howsoever arising from any use of this presentation or its contents or otherwise arising in connection with the presentation. Any proposed terms in this presentation are indicative only. The distribution of this document and any related presentation in other jurisdictions than Italy may be restricted by law and persons into whose possession this document or any related presentation comes should inform themselves about, and observe, any such restriction. Any failure to comply with these restrictions may constitute a violation of the laws of any such other jurisdiction.



#### **Energy S.p.A.**

Registered office: Piazza Manifattura, 1 - 38068 Rovereto TN - Italy
Operational headquarters: Via Zona Industriale, 10 - 35020 Sant'Angelo di Piove di Sacco PD - Italy
For investor relations refer to investor@energysynt.com

energyspa.com